



Problem-Oriented Guides for Police Problem-Solving Tools Series No. 4

# Analyzing Repeat Victimization

by Deborah Lamm Weisel



www.cops.usdoj.gov



### **Center for Problem-Oriented Policing**

#### Got a Problem? We've got answers!

Log onto the Center for Problem-Oriented Policing website at <u>www.popcenter.org</u> for a wealth of information to help you deal more effectively with crime and disorder in your community, including:

- Web-enhanced versions of all currently available Guides
- Interactive training exercises
- Online access to research and police practices
- Online problem analysis module

Designed for police and those who work with them to address community problems, <u>www.popcenter.org</u> is a great resource in problem-oriented policing.



## Problem-Oriented Guides for Police Problem-Solving Tool Series Guide No. 4

# Analyzing Repeat Victimization

Deborah Lamm Weisel

This project was supported by cooperative agreement #2003CKWXK0087 by the Office of Community Oriented Policing Services, U.S. Department of Justice. The opinions contained herein are those of the author(s) and do not necessarily represent the official position of the U.S. Department of Justice. References to specific companies, products, or services should not be considered an endorsement of the product by the author or the U.S. Department of Justice. Rather, the references are illustrations to supplement discussion of the issues.

ISBN: 1-932582-54-1

August 2005



#### **About the Problem-Solving Tools Series**

The problem-solving tool guides are one of three series of the *Problem-Oriented Guides for Police*. The other two are the problem-specific guides and response guides.

The *Problem-Oriented Guides for Police* summarize knowledge about how police can reduce the harm caused by specific crime and disorder problems. They are guides to preventing problems and improving overall incident response, not to investigating offenses or handling specific incidents. The guides are written for police—of whatever rank or assignment—who must address the specific problems the guides cover. The guides will be most useful to officers who

- understand basic problem-oriented policing principles and methods,
- can look at problems in depth,
- are willing to consider new ways of doing police business,
- understand the value and the limits of research knowledge, and
- are willing to work with other community agencies to find effective solutions to problems.

The tool guides summarize knowledge about information gathering and analysis techniques that might assist police at any of the four main stages of a problem-oriented project: scanning, analysis, response and assessment. Each guide

- describes the kind of information produced by each technique,
- discusses how this information could be useful in problem solving,



- gives examples of the previous use of the technique,
- provides practical guidance about adapting the technique to the specific problem being addressed,
- provides templates of data collection instruments (where this is appropriate),
- suggests how to analyze data gathered by using the techinque,
- shows how to interpret the information correctly and present it effectively,
- warns about any ethical problems in using the technique,
- discusses the limitations of the technique when used by police in a problem-oriented project,
- provides reference sources of more detailed information about the technique, and
- indicates when expert help in using the technique should be sought.

Extensive technical and scientific literatures cover each of the techniques dealt with in the tool guides. The tool guides aim to provide only enough information about each technique to enable police and others to use it in the course of problemsolving. In most cases, the information gathered in the course of a problem-solving project does not have to withstand rigorous scientific scrutiny. Where greater confidence is needed in the data, police might need expert help in using the techniques. This can often be found in local university departments of sociology, psychology and criminal justice.



The information needs for any single project can be quite diverse and it will often be necessary to employ a variety of data collection techniques in meeting these needs. Similarly, a variety of different analytic techniques may be needed to analyze the data. Some of the techniques may be unfamiliar to police and crime analysts, but the effort invested in learning to use them can make all the difference to the success of a project.

For more information about problem-oriented policing, visit the Center for Problem-Oriented Policing (POP Center) online at www.popcenter.org or via the COPS website at www.cops.usdoj.gov. The POP Center website offers free online access to:

- the Problem-Specific Guides series,
- the companion Response Guides and Problem-Solving Tools series,
- instructional information about problem-oriented policing and related topics,
- an interactive training exercise,
- online access to important police research and practices, and
- an online problem analysis module.



#### **Acknowledgments**

The *Problem-Oriented Guides for Police* are very much a collaborative effort. While each guide has a primary author, other project team members, COPS Office staff and anonymous peer reviewers contributed to each guide by proposing text, recommending research and offering suggestions on matters of format and style.

The principal project team developing the guide series comprised Herman Goldstein, professor emeritus, University of Wisconsin Law School; Ronald V. Clarke, professor of criminal justice, Rutgers University; John E. Eck, professor of criminal justice, University of Cincinnati; Michael S. Scott, clinical assistant professor, University of Wisconsin Law School; Rana Sampson, police consultant, San Diego; and Deborah Lamm Weisel, director of police research, North Carolina State University.

Cynthia Pappas oversaw the project for the COPS Office. Rebecca Kanable edited the guide. Research for the guides was conducted at the Criminal Justice Library at Rutgers University under the direction of Phyllis Schultze.

The project team also wishes to acknowledge the members of the San Diego, National City and Savannah police departments who provided feedback on the guides' format and style in the early stages of the project, as well as the line police officers, police executives and researchers who peer reviewed each guide.



## Contents

About the Problem Solving Tools Series	i
Acknowledgments	iv
Patterns of Repeat Victimization	
Defining Repeat Victimization	
When Repeat Victimization Occurs	
Why Repeat Victimization Occurs	
How Repeat Victimization Relates to Other Crime Patterns	
Where Repeat Victimization Occurs	
Overlooking Repeat Victimization	
Special Concerns About Repeat Victimization	20
Understanding Your Local Repeat Victimization Pattern	22
Selecting the Problem	
Selecting Data	
Analysis Tasks	
Planning Further Analysis	
Responding to Repeat Victimization	
Types of Responses to Repeat Victimization	
Protecting Victims	
Shifting Responsibility for Repeat Victimization.	
Increasing Risks to Offenders	
Cautionary Note	30
Measuring Your Effectiveness	
Appendix A: Data Sources and Limitations	38
Police Data	
Victim Surveys	
Other Data Sources and Methods	



$\cap$	- 4 -	-4-
1 0	nte	nte
$\cup$	IILC	IIIO

Appendix B: Improving Data Integrity	5
Endnotes5	0
References	2
About the Author	7
Recommended Readings	9
Other Problem-Oriented Guides for Police	3



#### **Patterns of Repeat Victimization**

This guide begins by describing the concept of repeat victimization (RV) and its relationship to other patterns in public safety problems, such as hot spots and repeat offenders. The guide then describes sources of information, and ways to determine the amount and characteristics of repeat victimization in your jurisdiction. Finally the guide reviews responses to repeat victimization from evaluative research and police practice.

This guide is intended as a tool to help police identify and understand patterns of repeat victimization for a range of crime and disorder problems. The guide focuses on techniques for determining the amount of RV for specific public safety problems and how analysis of RV generally may be used to develop more effective responses. This publication is not a guide to specific problems, such as burglary, domestic violence, or vehicle theft. You are encouraged to refer to other guides for an in-depth understanding of these problems.

For decades, much effort by police and citizens has been invested in crime prevention—such as marking property, establishing a Neighborhood Watch, conducting crime prevention surveys, hardening targets, increasing lighting, and installing electronic security systems.

While numerous crime prevention efforts are effective, many are adopted by persons, households, and institutions *least* at risk of being victimized. Crime prevention strategies are most effective when directed at those *most* likely to be victimized.

† Lynch, Berbaum, and Planty (1998) disagree. Using data from the NCVS, the authors found that housing location, age, and marital status of the head of household, size, and changes in household composition were stronger predictors of repeat victimization for burglary than initial victimization in the United States. In addition, the authors found that the best predictor of repeat victimization for assault was the reporting of an initial assualt to the police.

Linking crime prevention strategies with likely victims is a challenge because of the difficulty in predicting the most likely victims of crime. Taking steps to prevent that offense from occurring would be easier, if only police knew...

- What stores will be robbed?
- Whose homes will be burglarized?
- · Which college students will be sexually assaulted?

It is often painfully obvious that some individuals, households, or businesses are particularly vulnerable to crime. Such vulnerability may be related to factors such as abusing alcohol, failing to secure property, being physically isolated, engaging in risky behaviors, or being in close proximity to pools of likely offenders.

While most people and places do not get victimized by crime, those who are victimized consistently face the *highest* risk of being victimized again. Previous victimization is the single best predictor of victimization. It is a better predictor of future victimization than any other characteristic of crime.†

Not only is repeat victimization predictable, the time period of likely revictimization can be calculated since subsequent offenses are consistently characterized by their rapidity. Much repeat victimization occurs within a week of an initial offense, and some repeat victimization even occurs within 24 hours. Across all crime types, the greatest risk of revictimization is immediately after the initial offense, and this period of heightened risk declines steadily in the following weeks and months.



The predictability of repeat victimization and the short time period of heightened risk after the first victimization provide a very specific opportunity for police to intervene quickly to prevent subsequent offenses. Strategies to reduce revictimization can substantially increase the effectiveness of police. Reducing repeat victimization can result in lower crime, improved efficiency of crime prevention resources, and the apprehension of offenders. It can also conserve both patrol and investigative resources.

#### **Defining Repeat Victimization**

In basic terms, repeat victimization is a type of crime pattern. There are several types of well-known crime patterns including hot spots, crime series, and repeat offenders. While repeat victimization is a distinct crime pattern, some offenses feature multiple crime patterns; these patterns are discussed later in this guide.

By most definitions, repeat victimization, or revictimization, occurs when the same type of crime incident is experienced by the *same*—or virtually the same—*victim* or *target* within a specific period of time such as a year. Repeat victimization refers to the total number of offenses experienced by a victim or target including the initial and subsequent offenses. A person's house may be burglarized twice in a year or 10 times, and both examples are considered repeats.

The amount of repeat victimization is usually reported as the percentage of victims (persons or addresses) who are victimized more than once during a time period for a specific crime type, such as burglary or robbery. Repeat victimization is also calculated as the proportion of offenses that are suffered by repeat victims; this figure is usually called repeat



offenses. While both figures are important, they are not interchangeable and care should be taken in the reading of such numbers. In this guide, we report both proportions of repeat victims and repeat offenses when the data are available.

For example, the first row in Table 1 would be stated as:

 46% of all sexual assaults were experienced by persons suffering two or more victimizations during the data period

Similarly, the second row in Table 2 would read:

 11% of assault victims suffered 25% of all assaults over the 25-year period

And the first row in Table 3 would read:

 40% of all burglaries were experienced by the 19% of victims who were victimized twice or more during the data period

The term "victimization" usually refers to people, such as a person who has been victimized by domestic violence. But repeat victimization can best be understood as repeat targets since a victim may be an individual, a dwelling unit, a business at a specific address, or even a business chain with multiple locations. Even motor vehicles may be repeat victims. Later in this guide, we discuss how to distinguish repeat victims in police data by address, victim's name, and other identifiers.



#### The Extent of Repeat Victimization

Repeat victimization is substantial and accounts for a large portion of all crime. While revictimization occurs for virtually all crime problems, the precise amount of crime associated with revictimization varies between crime problems, over time, and across places.† These variations reflect the local nature of crime and important differences in the type and amount of data used for computing repeat victimization. Three primary sources of information demonstrate that repeat victimization is prevalent across the world: surveys of victims, interviews with offenders, and crime reports. Although each of these sources has limitations, the prevalence of revictimization is consistent across these different sources.

Table 1: Estimates of Repeat Victimization International Victimization Survey

Offenses	Repeat Offenses
Sexual assault	46%
Assault	41%
Robbery	27%
Vandalism to vehicle	25%
Theft from vehicle	21%
Vehicle theft	20%
Burglary	17%

Comparison data from international victimization surveys show that repeat victimization is more common for violent crime such as assaults and robbery than for property crime (see Table 1). Assault victims routinely feature a high rate of revictimization (see Table 2), and domestic violence is among the most predictable crimes for which a repeat will occur.

† With the exception of Lynch, Berbaum, and Planty (1998), most estimates of repeat victimization are produced outside the United States and are drawn from the British Crime Survey, International Victims Survey, and other surveys. A few American studies in the early 1980s used the National Crime Victimization Survey (NCVS) to examine repeat victimization but the NCVS is not designed to detect RV as it excludes crime "series", collects data only for incidents occurring in the preceding six months and uses a sample based on address that cannot control for people moving over time.



Table 2: **Estimates of Repeat Victimization for Assault** 

Offense	Repeat Offenses	Repeat Victims	Data Source and Time Period
Assault	25%	11.4%	Emergency room reports, 25 years, Netherlands <sup>2</sup>
Sexual assault	85%	67%	Victim surveys, adult experience, Los Angeles, California <sup>3</sup>
Domestic violence	n/a	44%	Victimization survey, one year, Great Britain <sup>4</sup>
Assaults of youth	90%	59%	National Youth Survey, one year, United States <sup>5</sup>

Repeat victimization is also common for property crime as evidenced in data from the British Crime Survey (see Table 3).

Table 3: **Estimates of Repeat Victimization for Property Crime: British Crime Survey** 

Offense	Repeat Offenses	Repeat Victims
Residential burglary <sup>6</sup>	40%	19%
Vehicle crime (thefts of/from) <sup>7</sup>	46%	24%
Vandalism <sup>8</sup>	n/a	30%

Although many studies of repeat victimization are based on surveys of victims, police records also show strong evidence of revictimization for problems ranging from bank robberies to domestic violence and burglaries (see Table 4). As with the victimization surveys, crime reports show the largest amount of repeat victimization for domestic violence.



Table 4: **Estimates of Repeat Victimization: Crime Reports** 

Offense	Repeat Offenses	Repeat Victims	Location
Domestic violence	62%	28%	Merseyside, England <sup>9</sup>
	42%	31%	West Yorkshire, England <sup>10</sup>
Commercial robbery	65%	32%	Indianapolis, Indiana <sup>11</sup>
Gas station robbery	62%	37%	Australia <sup>12</sup>
Bank robbery	58%	36%	England <sup>13</sup>
Residential burglary	32%	15%	Nottinghamshire, England <sup>14</sup>
	13%	7%	Merseyside, England <sup>15</sup>
	32%	16%	Beenleigh, Australia 16
	25%	9%	Enschede, Netherlands <sup>17</sup>
Commercial burglary	66%	36%	Austin, Texas <sup>18</sup>
	33%	14%	Merseyside, England <sup>19</sup>
Residential and commercial burglary	39%	18%	Charlotte, North Carolina <sup>20</sup>

While many repeat victims suffer two victimizations during a reporting period, some repeat offenses are associated with chronic victims who are victimized more often, experiencing three or more offenses during a period of time. The British Crime Survey reveals that 7 percent of burglary and vehicle crime victims are victimized three or more times during a year (see Table 5) while 23 percent of domestic violence victims suffer this concentration of repeat victimization.



The more numerous offenses reported by these chronic victims contribute disproportionately to overall victimization. For example, 7 percent of burglary victims comprise 21 percent of all burglaries (see Table 6).

Table 5: Concentration of Repeats Among Victims <sup>21</sup>

Type of Victimization				
Burglary Vehicle Crime Domestic (Theft of/from) Violence				
One offense	81%	76%	56%	
Two offenses	13%	17%	21%	
Three or more	7%	7%	23%	

Table 6: Contribution of Repeat Victims to Burglaries <sup>22</sup>

Offense	Victims	<b>Proportion of Offenses</b>
One burglary	81%	60%
Two burglaries	13%	19%
Three or more burglaries	7%	21%

Despite strong evidence of repeat victimization, virtually all estimates of repeat victimization are conservative because of data limitations. Victimization surveys show the most repeat victimization, because they capture offenses unreported to police. But longitudinal surveys lose respondents over time, as victims are likely to move, and panel surveys depend on a victim's recall of multiple events. Interviews with offenders support repeat victimization but such studies have been limited and the veracity of offenders is questionable.



Unreported crime reduces police estimates of repeat victimization and evidence even suggests that repeat victims are less likely to call the police again.<sup>23</sup> Police estimates of repeats may further exclude revictimization of the same individual at different locations, such as offenses reported from hospitals or at police stations while jurisdictional boundaries, recording practices for series offenses, the use of short-time periods such as a single year, and a small number of offenses may also mask repeats that can be identified by police.

#### **When Repeat Victimization Occurs**

A critical and consistent feature of repeat victimization is that repeat offenses occur quickly—many repeats occur within a week of the initial offense, and some even occur within 24 hours. An early study of RV showed the highest risk of a repeat burglary was during the first week after an initial burglary.<sup>24</sup>

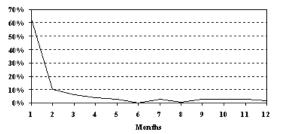
After the initial period of heightened risk, the risk of a repeat offense declines rapidly until the victim once again has about the same victimization risk as persons or properties that have never been victimized. This common pattern is displayed in Figure 1 and shows that 60 percent of repeat burglaries occurred within one month of the initial offense; about 10 percent occurred during the second month. After the second month, the likelihood of a repeat offense is quite low.

RV consistently demonstrates a predictable pattern known as time course: a relatively short high-risk period is followed by a rapid decline and then a leveling off of risk. The length of the time period of heightened victimization risk varies based on local crime problems. Determining the time period of heightened risk is critical because any preventive actions must



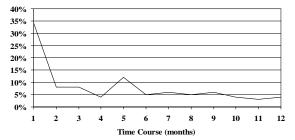
be taken during the high risk period to prevent subsequent offenses. For offenses with a short high-risk time course, the preventive actions must be taken very quickly. The delay of two days or a week may miss the opportunity to prevent a repeat from occurring.

Figure 1:
Time Course Between Repeat Commercial Burglaries
Montgomery County, MD



Some research suggests that the predictable time course of repeat victimization may be punctuated by a "bounce"—a slight resurgence in the proportion of revictimization occurring after the risk appears to be steadily declining (see Figure 2). The bounce in the time course may be associated with the replacement of property with insurance money. It seems likely that some repeat offenders may employ a "cool down" period, perceiving victims to be on high alert immediately after an offense but relaxing their vigilance within a few months.

Figure 2:
Time Course Between Repeat Commercial Burglaries:
Indianapolis, IN





Evidence suggests that the time period between an initial and subsequent offense varies by the type of crime. The time course of domestic violence appears short (see Table 7) with 15% of repeat offenses occurring within a day. The time course of RV may be calculated by hours, days, weeks or months, or even years between offenses, depending upon the temporal distribution of data.

In addition to variation by crime type, it is likely that the time course may also vary by the location of the study. For example, a study in Florida showed 25% of repeat burglaries took place within a week while a study in Merseyside showed 11% of repeats occurred during a similar time period.

Although the time period for reporting repeat victimization varies, the statement of such findings is straightforward. For example, the first row in Table 7 would be stated as:

Of repeat incidents of domestic violence, 15% occurred within 24 hours of the initial incident while 35% of repeat incidents occurred within five weeks.

Table 7: Time Course of Repeat Victimization by Offense Type: **Crime Reports** 

Offense	Proportion of Repeats by Time Period	Where/Study
Domestic violence	15% within 24 hours 35% within five weeks	Merseyside, England <sup>25</sup>
Bank robbery	33% within three months	England <sup>26</sup>
Residential burglary	25% within a week 51% within a month	Tallahassee, Florida <sup>27</sup>
	11% within one week 33% within one month	Merseyside, England <sup>28</sup>
Non-residential burglary	17% within one week 43% within one month	Merseyside, England <sup>29</sup>
Property crime at schools	70% within a month	Merseyside, England <sup>30</sup>



#### **Why Repeat Victimization Occurs**

There are two primary reasons for repeat victimization: one, known as the "boost" explanation, relates to the role of repeat offenders; the other, known as the "flag" explanation, relates to the vulnerability or attractiveness of certain victims.

In the flag explanation, some targets are unusually attractive to criminals or particularly vulnerable to crime, and these characteristics tend to remain constant over time. In such cases, the victim is repeatedly victimized by different offenders.

- Some locations, such as corner properties, may have higher victimization because offenders can easily determine if no one is home. Similarly, apartments with sliding glass doors are particularly vulnerable to break-ins.
- Some businesses, such as convenience stores, are easily accessible and open long hours, which increases exposure to crime.
- · Some jobs, such as taxi driving or delivering pizzas, routinely put employees at higher risk than do other jobs. People who routinely spend time in risky places, such as bars, are at greater risk of victimization.
- Hot products, such as vehicles desirable for joyriding, are at higher risk of being stolen.

In the boost explanation, repeat victimization reflects the successful outcome of an initial offense. Specific offenders gain important knowledge about a target from their experience and use this information to reoffend.



This knowledge may include easy access to a property, times during which a target is unguarded, or techniques for overcoming security. For example, offenders who steal particular makes of vehicles may have knowledge of ways to defeat their electronic security systems or locking mechanisms. Even fraudulent victimization shows this boost pattern, as insurance fraud may explain some cases of repeat victimization.

- During initial offenses, offenders may spot but be unable to carry away all the desirable property. These offenders may return for property left behind; or the offenders may tell others about the property, leading different offenders to revictimize the same property. Since many victims will eventually replace stolen property, such as electronics, original offenders may also return after a period of time to steal the replacement property—presumably brand new.31
- Some victims may be unable to protect themselves from further victimization. An unrepaired window or door may increase vulnerability and make repeat victimization even easier than an initial offense. For example, once victimized, a domestic violence victim faces a high likelihood of revictimization if no protective measures are taken to prevent subsequent offenses.
- Interviews with offenders suggest that much repeat victimization may be related to boost explanations experienced offenders can reliably calculate both the risks and rewards of offending. Half to two-thirds of offenders report burglarizing or robbing a specific property twice or more.32 Among domestic violence offenders, as many as two-thirds of incidents are committed by repeat offenders.<sup>33</sup>



Boost and flag explanations may overlap and vary by offense type. For example, bank robberies are most likely to recur if an initial robbery yielded a large take; when monetary losses were small, banks were less likely to be robbed again.34 Research on repeat victimization—for banks and other targets—suggests that most offenses are highly concentrated on a small number of victims while the majority of targets are never victimized at all.

#### **How Repeat Victimization Relates to Other Crime Patterns**

Research has revealed several types of repeat victimization:

- True repeat victims are the exact same targets that were initially victimized, such as the same house and the same occupants who were burglarized three times within a year.
- Near victims are victims or targets that are physically close to the original victim and may be similar in important ways. Apartments close to a burglarized unit will tend to contain similar goods, have similar physical vulnerabilities, and a common layout.
- Virtual repeats are repeat victims that are virtually identical to the original victim in important ways. A chain of convenience stores or fast food restaurants may have identical store layouts and management practices, such as having a single clerk on duty or informal cash handling procedures. The new occupants of a dwelling that had been previously burglarized are another type of virtual repeat.



• Chronic victims are repeat victims who suffer from different types of victimization over time—such as burglary, domestic violence, and robbery. This phenomenon is also known as multiple victimization.

For some crimes, repeat victimization is related to other common crime patterns:

- Hot spots are geographic areas in which crime is clustered. Hot spots may be hot because of the frequency of the same type of crime, such as burglaries, or hot spots may include different types of crimes. For many crimes, repeat victimization contributes to hot spots.
- · Hot products are goods that are frequently stolen, and their desirability may underlie repeat victimization. Stores that sell CDs, beer, or gasoline may suffer repeat victimization. Some products, including vehicles, become hot products because of the product's vulnerability—for example, vehicles with locks that are easy to defeat.
- Repeat offenders are individuals who commit multiple crimes. Some offenders specialize in a single crime type, while others commit complementary offenses—such as breaking into a house and stealing a vehicle to transport the goods, or stealing a license plate to be used in the commission of another crime, such as a commercial robbery.
- Crime series are offenses of one crime type that appear to be the work of the same offender. The offenses may be clustered in space or time, or reflect a distinctive modus operandi, such as a serial rapist who targets college students. Common series involve property crime at similar targets, such as robberies of convenience stores.



† Offenses such as domestic violence and sexual assault do not usually exhibit spatial concentrations, while other targets of repeat victimization, such as convenience stores, budget motels, and banks, may be geographically dispersed.

• Risky facilities are locations such as colleges or shopping areas that routinely attract or generate a disproportionate amount of crime. For example, lots where students routinely park may generate more larcenies from vehicles because the vehicles of students may routinely contain desirable electronic equipment.

These crime patterns are not mutually exclusive and may intersect or overlap; the detection of repeat victimization, however, routinely provides important clues about the reasons for recurrence and permits police to focus on avenues for prevention.

#### **Where Repeat Victimization Occurs**

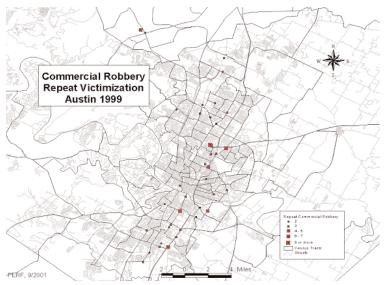
For many crime problems, repeat victimization is most common in high crime areas.† Persons and places in high crime areas face a greater risk of initial victimization for many crimes, and they may lack the means to block a subsequent offense by improving security measures and doing so quickly.35

In high crime areas, crime is so concentrated among repeat victims that recurring offenses can create hot spots—relatively small geographic areas in which offenses are clustered. As a result, experts have coined the term "hot dots" because incident maps may be dominated by symbols scaled to represent the number of offenses at specific addresses.<sup>36</sup> (See Figure 3.)

Incident maps are often used to identify hot spots and can be used to detect repeat victimization. Icons or symbols should be used on maps that are scaled in size to reflect the number of incidents, otherwise points that overlap may not be visible, masking RV. Data decisions can also distort the amount of repeat victimization that can be detected on maps. Short time







periods, such as a week or month or even a quarter—may mask repeat victimization; imprecise address information, such as a single address for incidents occurring at a large apartment complex, also mask specific locations of RV.

Incident maps may mask RV in densely populated areas because most maps demonstrate the incidence and spatial distribution of offenses, and do not account for the concentration of crimes. In densely populated areas such as those with multi-family dwellings, most maps will not differentiate between apartment units and apartment buildings that may comprise large apartment complexes.

Crime is not always geographically patterned, and this is also true for repeat victimization. For example, victims of domestic violence are unlikely to be geographically



concentrated. Even repeat incidents of domestic violence may not occur at a single address; one offense may take place at a residence while the repeat offense may occur at a victim's workplace.

Some crimes, such as burglary, are clustered geographically; repeat burglaries are even more predictably clustered.<sup>38</sup> Thus, citywide data on burglaries may mask the proportion of repeat burglaries occurring in smaller geographic areas. This suggests the need to use different geographic levels of analysis to examine RV. In contrast to burglary, offenses such as bank robberies and domestic violence may necessitate the use of data from the entire jurisdiction.

#### **Overlooking Repeat Victimization**

Although the phenomenon of repeat victimization is wellestablished, it is easy to overlook the importance of repeat victimization in crime pattern analysis because most people and properties within a jurisdiction are not victimized by crime, particularly within a period of one or a few years.

Consider a study in which 10,828 burglaries were reported to police in 1990:39

- 97 percent of the city's estimated 300,000 addresses were not burglarized
- 3 percent of the jurisdiction's addresses (8,116) were burglarized

At first, repeat victimization appears minimal:

- 82 percent of the victims (6,616 addresses) suffered only one burglary during the year
- 18 percent of victims (1,500 addresses) suffered two or more burglaries

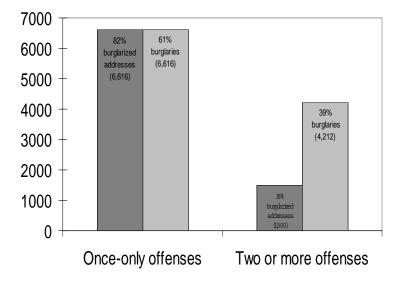


Analysis sheds further light on revictimization:

- 61 percent of all burglaries (6,616) occurred at addresses with only one offense
- 39 percent of all burglaries (4,212) occurred at addresses with two or more offenses

While repeat victimization may still appear minimal, Figure 4 demonstrates graphically that revictimization accounts for a disproportionately large share of all burglaries: 18 percent of victims accounted for 39 percent of burglaries. If offenses after the initial offense had been prevented, the jurisdiction would have experienced 2,712 fewer burglaries—a 25 percent reduction in burglaries.

Figure 4: Distribution of Burglaries by Address and Frequency





In addition to its potential for crime reduction, analysis of repeat victimization provides an important analytic and management tool for police organizations by serving the following purposes:

- Provide a reliable performance measure for evaluating organizational effectiveness (as used by police forces in Great Britain).
- Serve as a catalyst for developing more effective responses for problems that generate much of the workload for police.
- · Reveal limitations of existing data and police practices, and advance improvements in data quality and victim services. (See Appendix A for ways to easily improve data quality.)
- Provide insight into patterns underlying recurring crime problems.
- Prioritize the development and delivery of crime prevention and victim services.

Although recognizing repeat victimization is an important step, working out precisely what to do about revictimization will require additional effort on the part of police.

#### **Special Concerns About Repeat Victimization**

Once an agency undertakes analysis of repeat victimization and determines the prevalence and time course of repeats by offense type, the crime pattern can be used as a tool for developing responses to reduce revictimization. Focusing on victims raises a number of special concerns that police should consider:



- Blaming the victim. Victims may be vulnerable because they are unable, or have failed to secure their property, or have placed themselves in high-risk settings. The behaviors of individuals—such as using poor judgment while under the influence of drugs or alcohol—may contribute to victimization. In most cases, police should provide information to the victim about the increased risk of victimization but must be careful about implying blame.
- Increasing fearfulness. For offenses such as burglary that are unlikely to be solved, the primary role of police is often to comfort victims. Warning victims about the likelihood of being revictimized may make victims more fearful.
- Violating privacy of victims. Although victimization increases the risk of revictimization to the original victim, it also increases the risks to persons and properties that are either nearby or virtually identical to the initial victim. While police may be concerned about violating the privacy of an initial victim by warning others, this information may prevent other vulnerable persons or places from being victimized.
- Displacing crime. It is often believed that thwarting one offense will result in a motivated offender simply picking another target. Unless there are virtual victims, the likelihood of displacement is low.40 For example, preventing repeat domestic violence is unlikely to result in the displacement of violence to another victim. If there are virtual victims available—such as similar nearby houses to be burglarized or similar unsecured parking lots for vehicle theft—police should consider these as candidates for similar crime prevention strategies. Rather than causing displacement, crime prevention efforts focused on victims are just as likely to produce bonus effects. For example, reducing opportunities for vehicle theft may also reduce theft from vehicles.



#### 22 | Analyzing Repeat Victimization

• Unintended consequences. Focusing on repeat victimization to reduce offending may have unintended consequences. In a study in New York City, researchers found that follow-up visits and educational services to victims of domestic violence resulted in *increased* calls for police service, 41 and mandatory arrest for some domestic violence offenders *increases* revictimization.



#### **Understanding Your Local Repeat Victimization Pattern**

The information in this guide is only a generalized description of repeat victimization. Because repeat victimization varies in different locations and by the type of crime problem, you must combine the basic concepts of repeat victimization with a more specific understanding of your local problem. Analyzing the local problem carefully will help you design a more effective response strategy.

Estimating the amount and distribution of repeat victimization is necessary to develop an effective response.

#### **Selecting the Problem**

Depending upon the crime problem being examined—and its presumed relationship with other related problems—you may wish to examine a cluster of problems. For example, convenience stores victimized by robbery may also be frequent victims of burglary, shoplifting, or larceny. The choice of problems to be examined should be based on practical reasoning.

Although it may be necessary to begin with a broad problem because of the type of data being used, every effort should be made to reduce the problem to one with more similarities than differences and avoid an overly broad problem. For example, vandalism includes graffiti and destruction of property, but each should be examined separately.

For the problem being examined, determine the appropriate "unit of analysis" by deciding if the relevant "victim" is an individual or household, an address, a business, or a group of victims such as convenience stores or an individual chain store.



#### **Selecting Data**

Existing police data, such as crime reports, are most often used to document repeat victimization. In selecting data, attention should be given to:

- Determining the appropriate time frame. For most crime problems, it is best to use at least three calendar years of data. You can then define repeat victims as persons or places victimized more than once during the three years. If you use only a single year of data, an address burglarized in December will not be identified as a repeat if the next burglary at the address occurred in January. Shorter time periods of data will generally underestimate the amount of repeat victimization.
- Determining data sufficiency. As a general rule, it can be easier to detect repeat victimization for offenses that are common than for offenses that are rare. While the magnitude of problems varies from one jurisdiction to another, it may be useful to have 100 offenses or more per year to detect repeat. While one may find repeats even among 10 bank robberies per year in a small town, analyzing a larger number of robberies will produce more reliable findings. When there are few offenses of one type, you can increase the amount of data by incorporating multiple years, up to ten years or more, or by broadening the geographic scope of analysis, such as incorporating offenses that occur in neighboring jurisdictions.
- Choosing a denominator. To best calculate repeat victimization, it is useful to know the population or number of possible victims of a similar type. For example, if you want to determine the number of repeat robberies of convenience stores, it is helpful to know the number of



convenience stores. For demographic information, such as households, such data can be found in the U.S. Census; for other denominators, sources such as business licenses or tax records can be used to determine the population.

- Identifying key variables. Data should routinely include victim name, address (including street number, building name or number, apartment or suite number, and direction), and date and time of the offense. If the victim is a business, the business name and the type of business should be examined. Variables examined should also include the outcome such as the type or value of property taken or damaged, whether the offense was attempted or completed, the amount of force used in the offense, the level of harm, and so forth. Additional variables may be useful, and you can identify these by reading the literature on the specific type of problem being considered.
- Determining data limitations. Police data routinely have limitations, including underreporting, delayed reporting, data errors, and imprecise address information. When selecting data, you should identify the limitations of the data you will use, think through the implications of these limitations, and determine whether the data can be improved with a reasonable amount of effort. Detecting the limitations of different data and techniques for improving data quality are discussed in appendices A and B.†

† This task may suggest organizational changes that can be made to improve data quality. For example, agencies may modify offense reports, change nature classifications used in recording dispatched calls or standardize recording of victim names.



# **Analysis Tasks**

Basic analysis for repeat victimization is straightforward and rarely requires any complex statistical procedures. Data are typically contained in a spreadsheet with a range of descriptive variables; the data are then sorted based on a particular variable so all related victims are grouped together.

Mapping locations. Many types of revictimization can initially be detected with point maps. These maps place dots or points on the locations of offenses, calls for service, and arrests for crimes such as burglaries, robberies, and assaults. Points that are scaled in size to reflect the number of incidents occurring at individual addresses are useful. Point maps are less useful in areas of high-rise apartments or office buildings where the population is dense. Point maps are also less useful in rural areas or areas with few addresses such as parks, farms, and large parking lots, unless global positioning system (GPS) coordinates have been established for these locations.

**Sorting offense data by address.** Mapping is essentially a method of putting a chart or table onto a spatial layer. We can accomplish the same task by sorting data by address—by sorting the street names and numbers, we create a table such as Figure 5. This table does not include the victim name, but the data would enable you to sort and then count the number of offenses occurring at each location.



Figure 5: † Distribution of Burglaries by Address and Frequency

Police Beat	Census Tract	Census Block	Street Number	Street Direction	Street Name	Street Type
12	12500	4005	645		Н	ST
12	12500	4005	645		Н	ST
31	13412	1004	4420		BONITA	RD
14	12303	2013	295		E	ST
13	13000	1000	352		Н	ST
13	12700	2000	444		3RD	AV
31	13409	1000	386	E	Н	ST
31	13409	1000	358	E	Н	ST
31	13413	2003	1020		TIERRA DEL REY	
31	13409	1000	354	Е	H TELEGRAPH	ST
31	13409	5009	599		CANYON TELEGRAPH	RD
31	13409	5009	591		CANYON TELEGRAPH	RD
31	13409	5009	591		CANYON	RD
14	12302	1006	279		F	ST
14	12302	1006	279		F	ST
14	12302	1006	279		F	ST
14	12302	1006	279		F	ST

† A tool for conducting this analysis is included on the www.popcenter.org website.

Sorting offense data by victim name. Police data can be sorted by victim name as the primary sorting characteristic, using address, and other unique information to verify and resolve any apparent errors in the database. Both calls-forservice and offense data can be analyzed in this way.

Counting victims and offenses. Once data are sorted and matched, most electronic databases such as Microsoft® Excel and SPSS® contain a procedure for counting the number of unique addresses or names.

The best way to display repeat data is to create a table that includes the number of offenses and the number of victims (see Figure 6.) Additional columns may be used to report the percentage of households or offenses in each row.



Figure 6: Sample Table for Recording Number of Victimizations: **Residential Burglary** 

Number of burglaries	Number of victims burglarized (address or households)	Total burglaries	
0	F	0	
	(Total population or households – E)		
1	A	A	
2	В	2 x B	
3	С	3 x C	
4 or more	D	F - (A + 2B + 3C)	
Total	E(A+B+C+D)	F	

Once the figures in this table are entered, percentages (as displayed in Table 6) provide an easy way to see the proportions of offenses experienced by repeat victims and to determine the proportion of all victims who have been revictimized.

Cleaning data. Sorting and matching data reveals many errors. These may appear trivial (for example when road type is listed in one record as "avenue" and in another as "street") but such errors may reduce the number of matches and lead to underestimations of repeat victimization. The errors can typically be repaired by using another variable to sort and verify the correct version. For example, in Figure 5, 599 and 591 Telegraph Canyon are both listed as addresses. A check of the victim's name may show that the 599 address was a data entry error that should be corrected to 591.

Calculating time course. The amount of time between an initial offense and a subsequent offense (or between the second and third, or third and fourth) is called the time



course. Most software can easily compute the time course in days by subtracting the date of the second offense from the date of the first offense. The procedure is only slightly more complicated when the data set exceeds 12 months, because the calculation of year must be converted so the software interprets Jan. 1, 2001, as 365 days later than Jan. 1, 2000. Descriptive statistics are typically used to report time course the average number of days between repeat events, the range of least and most time between events, and percentiles such as the proportion of repeat events occurring within one week, 30 days, six months, or 12 months. The choice of the time period for reporting percentiles should be based upon natural or meaningful breaks in the temporal distribution of data.

Calculating rate. For many crime problems, the amount of victimization and repeat victimization will relate to exposure. For example, if there are 118 convenience stores in a city and 75 of these are Handy Andy® stores, there are likely to be more robberies of Handy Andy than any other store. Exposure may also be increased by longer operating hours, more residents, more vehicular or foot traffic, and so on.

#### **Planning Further Analysis**

The analysis of repeat victimization, its concentration, and time course may clearly point to specific responses that will eliminate or reduce a problem; however, it is likely that further analysis will be necessary. Without further analysis, most police will attempt to conduct surveillance or undercover operations to apprehend one or more offenders at the location of repeat victimization. This response may be appropriate when repeat victimization relates to the repeat offending but such efforts may require extensive resources and will not necessarily change the general conditions of properties or behaviors of persons who face higher risk of victimization.

Collecting additional information. The initial analysis of repeat victimization may shed light on obvious vulnerabilities related to repeat victims. Such vulnerabilities may relate to characteristics for which data will need to be collected: store hours, age of victims (elderly or youth), environmental conditions, management practices, crime prevention devices used, victim behaviors, and so forth. All analysis should relate to factors that could be modified through some action on the part of the police or others. Patrol officers and investigators will often have insight into factors that contribute to high rates of repeat victimization.

Examining victim-suspect relationships. For some offenses, the relationship between victim and suspect will shed light on the nature of revictimization and on the nature of the police response. These relationships may explain many repeats for personal and property victimization of individuals.

**Determining the role of boosts.** Some offenses such as domestic violence will tend to involve the same offender over time but the role of repeat offenders may not be immediately obvious. For analysis of repeat victimization, efforts should be made to determine the contribution of repeat offenders. If a single prolific offender—an employee, family member, or someone else—underlies much revictimization, this information will guide efforts to determine the most effective response such as a panic or other temporary alarm, or increased short-term surveillance. Repeat victimization that continues after an offender is apprehended reflects flag rather than boost explanations.

Comparing victims and non-victims. Focusing on repeat victimization often highlights the differences between victims and non-victims, or between one-time



victims and those who are repeatedly and even chronically victimized. Although convenience store robberies may be numerous, some stores are never robbed; crime in budget motels is not distributed across all such businesses, and factors such as management practices probably explain more variation than does location. Comparisons can reveal the average number of offenses for particular groups of businesses, locations, or victims.

Variables to be examined can be determined through discussions with investigators and patrol officers, as well as a reading of literature on the topic. For property offenses, variables may include method of entry, type of property stolen, security practices employed, proximity to crime generators such as schools or bars, and so forth. For personal victimizations, such as sexual assault or domestic violence, variables such as victim-suspect relationship, and drug or alcohol use may be critical. For commercial offenses, variables such as management practices, security features, demographic characteristics of customers, or type of merchandise may offer insight into distinctions between victims and non-victims.

For specific types of victims, such as schools, bars, budget motels, banks, and convenience stores, information can be collected through public records such as tax and business licenses.42

Establishing correlations between key variables or using cross-tabulations may provide important information about differences in victimization. Depending upon the nature of the problem, however, you may want to seek additional assistance in more complex statistical models. Providing this information may be helpful in implementing responses that require changes in victim behaviors or management practices.



## **Responding to Repeat Victimization**

Since the risk of repeat victimization is highest in the shortterm, responses with the greatest potential for being effective have the following characteristics:

Responses emphasize quick action—within 24 hours if possible—to prevent a subsequent offense.

- Highest priority is accorded repeat victims with the most victimization, and these victims receive an increased level or amount of the response. This type of graded response deploys the easiest or least expensive measures to first-time victims and increases the intensity of the response if subsequent victimizations occur.
- Responses to repeat victimization may be temporary since the increased risk of revictimization is most acute in the short-term.

## **Types of Responses to Repeat Victimization**

There are three primary ways of responding to RV:

- Protecting victims by blocking future opportunities against these specific persons or places
- · Shifting responsibility for repeat victimization
- Increasing actual or perceived risks of apprehension for offenders, primarily repeat offenders

These types of responses may be combined, depending on the type of problem.



## Protecting Victims

1. Quickly blocking visual signs of victimization.

Obvious signs of property damage should be removed immediately to block visual signs of vulnerability. Needy victims may need assistance in quickly securing properties.

- 2. Improving physical security. While it is not practical to provide security surveys to all potential victims, properties that have been victimized once or more should be assessed for vulnerability, and protective actions should be taken rapidly.
- 3. Target hardening. Improved security, such as hardware, can be installed; lighting can be improved; security lighting installed; visibility improved such as by unobstructing views of cash registers; and so forth.
- 4. Rapidly blocking access to targets. Installing bandit or anti-robbery screens at victimized properties; placing targeted products behind counters, in locked cases, or out of reach; and moving or removing targets such as telephone booths, signs, vending machines, or vehicles.
- **5. Removing or protecting targets.** Some targets cannot be physically moved but victimization can be reduced by installing driveway barriers where vehicles cannot be garaged; and obstructing access to alleys, walls, signs, or culverts using fences, gates, vegetation, baffles, or sprinklers.
- **6. Regulating or controlling access.** Access to locations that are repeatedly victimized, such as parks, bathrooms, libraries, and schools can be controlled in different ways including fees, passes, identification cards, or parking permits.



## Shifting Responsibility for Repeat Victimization

- 7. Educating victims or eliminating excuses for risky behaviors. Victim behaviors, such as failing to secure property or walking alone, may contribute to victimization. Once victimized, victims can be educated about their risk of being victimized again. Services such as escorts for women walking alone on college campuses, access to shelters or protective custody for domestic violence victims, and crime prevention devices such as dead bolt locks can eliminate excuses for risky behavior.
- 8. Changing management practices. Management practices, such as increasing the number of employees or adopting security features, may reduce repeat victimization. For example, access controls can be installed in parking lots, retail stores can require receipts for returned merchandise, apartment complexes can screen visitors, gasoline stations can adopt pre-pay policies, stores can limit and secure cash on hand, bars can monitor drinking, the number of customers can be limited, access to hot products can be controlled, or the number of employees can be increased during "hot times."

Since changes in management practices may be costly and inconvenient, some businesses might prefer to put up with repeat victimization as a "cost" of doing business. In such cases, police should consider steps to encourage the adoption of preventive strategies. Education and informal requests may convince some property owners to adopt protective measures. Since predictable repeat victimization reduces the amount of police service available to unwilling victims, some repeat victims may be persuaded to adopt crime prevention strategies through the application of publicity, user fees, or even civil actions.



# Increasing Risks to Offenders

- 9. Temporarily increasing surveillance. For victimized locations and people, informal and formal surveillance can be increased temporarily through police patrols, security guards, and employees for a wide range of offenses from vandalism to burglary to domestic violence.
- Temporary surveillance can be increased through "cocoon watch," a type of Neighborhood Watch in which nearby residents are informed of an offense and asked to be particularly vigilant.
- Electronic surveillance, including CCTV and portable burglar alarms, can also be temporarily used in many settings.
- · Domestic violence victims may be provided with panic alarms to quickly contact police about repeat offenses.
- 10. Reducing rewards. To deter repeat offenders, the rewards associated with offending can be reduced by focusing on victimized locations, persons, or property.
- Tracking devices, such as units temporarily placed in vehicles, can be used to detect offenders.
- · Marking or etching property with identification makes it difficult to sell property, and ink packs in cash packs limit use.
- Cash control procedures in retail stores limit the amount to be stolen, and return policies can reduce shoplifting.



11. Monitoring repeat victimization. It is important to assign clear responsibility for identifying and monitoring repeat victimization. The responsibility for monitoring repeat victimization may vary by the type of offense and the prevalence of revictimization. Call dispatchers, crime analysts, crime prevention personnel, specialists such as victims service personnel, responding officers, and investigators may all take a role in identifying and monitoring repeat victimization; while the assignment of responsibility may vary from one crime problem to another, the locus of responsibility should be clearly articulated.

## **Cautionary Note**

While some effective responses to repeat victimizations may focus on increasing the risks to offenders, particularly repeat offenders, caution should be exercised in focusing on increasing apprehension of offenders. Efforts to apprehend unknown offenders are resource intensive and may not be successful, particularly for property offenses. In some situations, tactical or short-term police efforts such as baiting, stings, or surveillance to prevent revictimization of individual persons or places may result in the apprehension of an individual offender. While these offenders may be responsible for numerous offenses, police should consider whether the initial characteristics of the vulnerable victim or location are likely to remain unchanged and therefore attract other offenders.

The most effective and efficient crime reduction strategies will likely consist of longer-term efforts to prevent revictimization by changing the characteristics of types of repeat victims. For example, adopting pre-pay policies at gas stations with repeated gasoline drive-offs will produce longer-term benefits than arresting a single offender or even several offenders.



# **Measuring Your Effectiveness**

Measurement allows you to determine to what degree your efforts have succeeded and suggests how you might modify your responses if they are not producing the intended results. You should take measures of your problem before you implement responses to determine how serious the problem is, and after you implement them to determine whether they have been effective. When problems are geographic, measures should be taken for both a target group and the surrounding area to detect any spatial displacement and, if possible, a comparable area to provide a basis of comparison. In many cases, measures should be taken for the problem of interest and any problem to which offenses may be displaced, such as from residential burglaries to commercial burglaries. (For more detailed guidance on measuring effectiveness, see the companion guide to this series, Assessing Responses to Problems: An Introductory Guide for Police Problem-Solvers.)

The following are potentially useful measures of the effectiveness of responses focused on repeat victimization:

- reduction in the number or frequency of reported incidents,
- · reduction in the proportion of repeat offenses,
- reduction in the number or frequency of calls for service,
- · reduction in repeat calls for service,
- reduction in the proportion of repeat victims,
- · reduction in completed offenses,
- eduction of value of property taken or harm associated with offenses, and
- increase in arrests associated with offenses suffered by repeat victims.



† Citizen-initiated calls for service (911 calls) are valuable for identifying repeat victimization, particularly by address. While call data have limited variables and are not subject to the same level of verification as incident reports, they can provide important insight into related problems, such as 911 hang-ups and domestic violence, or groups of problems, such as those occurring at schools or bars.

# Appendix A: Data Sources and Limitations

The type and quality of data used for estimating RV influences the amount of revictimization that can be detected. This, in turn, may mask key elements of revictimization and limit how we can determine the impact of reducing revictimization.

#### **Police Data**

Recorded crime data are most often used to detect repeat victimization,† however, the actual amount of repeat victimization is often masked by common problems, including:

- Underreporting. Much victimization is unreported but reporting varies from one offense to another. Virtually all bank robberies, vehicle crashes, and most vehicle thefts and commercial robberies are reported. On the other hand, most domestic violence, much theft, and much vandalism are unreported. Underreporting will limit the ability to detect repeat victimization.
- Incomplete or inaccurate crime reports. Offense reports completed by responding officers are rarely used for analysis, and often contain incomplete or inaccurate information about offenses, including poor address or victim information, or missing information. Analysis of repeat victimization will likely provide an opportunity to involve line personnel in improving the quality of their initial reports; this may contribute to reductions in their workload and provide opportunities to participate in the most effective crime prevention strategies.



- Time period covered by the data. A single year of offense data is customarily used for crime analysis but provides a weak basis for detecting repeat victimization. Undercounting occurs when offenses straddle calendar years, with an initial offense occurring late in one calendar year and a recurrence early in the next year. The problem is more common when the time course between offenses is longer. While this data may be all that is available to police, truncating data by calendar year substantially masks repeat offenses.
- Data accuracy. Police data are fraught with errors that reduce the amount of repeat victimization that can be detected. Some errors reflect data entry problems or errors on reports such as misspelled victim or street names, or erroneous street numbers. Basic inconsistencies in data, such as the use of a street suffix or direction (such as north or south), may reduce data quality. Accuracy of data is also affected by victim reporting—victims may delay reporting, may fail to recall key elements such as all types of property taken, may fail to report suspect information, or may provide false information to police such as claiming that properties were secured.
- Data precision. Even in offense reports, police data often fail to record all the elements of a unique address. Street number, apartment building or building name, floor, and apartment or suite number are often necessary for accurately detecting revictimization at addresses. For large properties, such as parks, parking lots, or sporting venues; or in locations without an address, such as pedestrian or bicycle paths, along creeks or in canyons, or within alleys; very precise address information will be unavailable. Some properties, such as schools or businesses, may have multiple addresses, including different streets. Police data



- may fail to distinguish between types of residential properties, such as apartments or single-family dwellings, or a type of commercial enterprise.
- Imprecise victim names. Detecting revictimization of individuals involves matching recorded victim names. But victims may alter their name, move after being victimized, be victimized in different locations, and households may contain individuals with different names who report separate incidents. When a commercial location is victimized, recording victim names should be standardized to consistently distinguish a corporate name from a store name or acronym.
- Hierarchical crime classification and recording inconsistencies. Hierarchical classification of offenses may mask revictimization for some offense types. For example, the occurrence of a burglary at the address where domestic violence has occurred may result in undercounting burglary or domestic violence revictimization. Some offenses are not consistently classified—an attempted break-in of a motor vehicle may be reported as vandalism.
- Victim groups. "Virtual" repeat victims may comprise groups, for example, specific restaurant chains, a specific chain of convenience stores or gasoline stations, college students, or surface parking lots.
- Boundary issues. Repeat victimization may occur across territorial boundaries, particularly for victim groups. For example, a specific chain of fast food restaurants may be robbed but offenses occur in different jurisdictions or police districts, and therefore are not easily detected. In areas where offender mobility is high, RV may be masked.



## **Victim Surveys**

Victim surveys improve upon police data because the data address a common problem in police data—underreporting. Since victimization for any particular offense is usually quite low, random surveys are generally not cost effective. Police, however, can use two basic methods to survey for repeat victimization:

Victim follow-up surveys. Offense reports (or call histories) are used to construct a sampling frame; victims are then surveyed some time after their initial victimization to determine if they have been revictimized, and whether or not they called the police. The time period may be 30 days, or three, six, or 12 months—depending upon the time course for the offense type being examined.

**Modified offense reports.** A simple way for police to incorporate revictimization surveys into routine police work is to modify offense reports and/or the initial investigation of responding officers to include a few basic questions about victimization such as:

- Have you previously been victimized?
- Were you a victim of the same or a different type of offense?
- Were you victimized at this address or another address?
- How many times were you victimized?
- When did the victimization occur?
- Did you report the victimization to the police?

Questions about victimization experience should be used to identify high-risk victims and may also shed light on the development of the most effective responses. Questions for victims should relate to the specific problem being examined.



In some cases, police may want to carry out larger surveys. An entire population can be surveyed—such as all convenience store managers, budget motel managers, women on small college campuses, public school principals, or homebuilders. Some surveys may be observational, such as crime prevention surveys that assess environmental features such as lighting or building layouts.

In general, methodological issues must be considered in victim surveys:

- Continuous data. Unlike police data, which are collected continuously over time, data obtained from victim surveys are usually discrete, and data collection occurs at a single point in time. Ideally, surveys of victims should follow victims over time to detect if and when further victimizations occur.
- Attrition. Victim surveys will be subject to attrition as some victims move or refuse to be surveyed. Attrition may be more likely for individuals who have been revictimized, thus distorting the amount of revictimization detected. Conversely, some studies suggest that victims who are pleased with the police response to an offense are more likely to call the police again.
- Accuracy. Victims may be unable to recall incidents accurately—particularly dates of incidents—or may be reluctant to discuss victimization, particularly incidents such as domestic violence or sexual assault. Surveys



relating to such problems must be sensitive to the presence of an offender or others who may inhibit honesty. Victims may not consider some types of victimization crime or may not consider themselves victims.

For guidance on developing surveys, refer to A Police Guide for Surveying Citizens and their Environments, or Conducting Community Surveys. Both are listed in the recommended readings. There are also specialized survey instruments, such as those used for conducting follow-up surveys with women victimized by domestic violence. For example, <a href="https://www.vaw.umn.edu">www.vaw.umn.edu</a> contains links to validated instruments for such surveys that measure the amount of conflict that a victim has experienced. While many of these survey instruments are copyrighted and too indepth for police use, they provide ideas about reliable questions can be incorporated into any followup survey.

#### Other Data Sources and Methods

While there are other existing sources of data about revictimization, data may need to be collected to document repeat victimization.

Important data may be collected through environmental observations. Properties that are vulnerable to graffiti such as vandal-prone walls in urban areas, pedestrian tunnels, or transportation corridors should be monitored to improve the amount and accuracy of information about offenses. Such observations may be daily or weekly, or reflect periods of vulnerability, such as following school holidays. (For more detailed guidance on environmental surveys, see *A Police Guide to Surveying Citizens and Their Environment.* This publication is listed in Recommended Readings at the end of this monograph.)



Interviews with apprehended or experienced offenders may improve understanding of repeat victimization. Although these interviews won't provide an empirical measure about the amount of repeat victimization, insights from offenders may provide understanding of target selection and an opportunity to prevent recurring victimization. (For more detailed guidance on collecting information from offenders, see the companion guide to this series, Using Offender Interviews to Inform Police Problem Solving.)

Other data sources that have been used to detect repeat victimization include medical records, such as hospital admissions or treatment in emergency rooms, admissions to domestic violence shelters, and inventory systems.



# **Appendix B: Improving Data Integrity**

The extent and the importance of data limitations vary from one problem to another. Data source and quality are seldom an issue for some problems—data on bank robberies are highly accurate and reliable for detecting revictimization. Poor data mask revictimization in other problems, such as burglaries and domestic violence. While data quality can often be improved, a decision to undertake such effort should consider the following factors:

- Extent of data limitations for problem being examined
- · Presumed value of improving data quality, including short-term and long-term benefits
- Availability of alternate data or methods to improve data
- Resources necessary to improve data quality

Depending on the problem being examined, more reliable data may be necessary. For example, if data suggest that private property owners should adopt costly preventive measures, extremely reliable data may be necessary to educate, encourage, convince, or coerce them into doing so.

An important reason to carefully document the extent of repeat victimization is to provide a foundation for a response—including getting buy-in from others who may help reduce victimization. Depending upon the type of problem being examined, the integrity of data can be easily improved:

• Collecting additional data. As discussed in Appendix A, offense reports can easily be modified so that victims are asked a short series of questions about prior victimization.



Offense reports can also be modified to record all victimizations, regardless of whether charges were filed, to identify repeat offenses that may be masked by hierarchy rules. This is consistent with NIBRS (National Incident-Based Reporting System) procedures and will provide more complete information about victimization.

- Creating data layers. In most jurisdictions, common types of locations—bars and nightclubs, budget motels, schools, banks, movie theatres, convenience stores, gasoline stations—will routinely generate similar types of crimes. For example, assaults will occur at the bars, vandalism at schools, robberies at banks, beer runs at convenience stores and so on. Police should integrate location identifiers into their records management systems so offenses among these location groups can be routinely monitored.
- Combining data sources. For some problems, victim interviews will provide better information about the impact of responses to problems such as domestic violence than police records. Crime reports may underestimate or overestimate the impact of responses—increased reporting does not demonstrate increased victimization and reduced reporting does not demonstrate reduced victimization. Conducting follow-up surveys with victims who previously reported an offense to the police provides more reliable measures of revictimization. Other data sources—such as calls for service, offense reports, arrests, property recovered, and warrants—can also be combined to create more comprehensive databases, for example, facilitating searches by *both* name, address and unique identifiers when available.



- Increasing data precision. Incident reporting forms and police records can be revised to improve specific location information. Whenever possible, police should avoid recording offense locations as intersections or hundred-block addresses. Each unit of an address should be routinely recorded—including building name or number, floor, office suite, or apartment number. For properties that have multiple addresses (such as an apartment complex that has addresses on more than one street), records management systems should be modified to link addresses. An alternative is to use mapping to reveal near-repeat offenses that are recorded on different streets. For offenses that occur in large public or private spaces such as parks or parking lots, police can use global positioning system (GPS) equipment to record precise coordinates for offenses.
- Improving data quality. Simple procedures, such as mapping offenses, can identify "match rates," or the proportion of offenses that can be linked to valid addresses. Consistent recording of offense types is very important. The distinctions between some offenses may seem trivial but have implications affecting revictimization. For example, if appliances are stolen from a house under construction, this might be classified as larceny or theft from a construction site, residential burglary, or commercial burglary. Offense classifications and recording practices should be monitored to ensure consistent classification and recording methods.

48 | Analyzing Repeat Victimization

• Data sharing. To detect revictimization across boundaries and jurisdictions, police agencies should routinely share data about victims. This is practical for counties or neighboring jurisdictions that participate in regional information networks. Individual victims may (unsuccessfully) relocate to avoid revictimization and revictimization of commercial properties. Virtual victims may be especially common across boundaries.



#### **Endnotes**

- <sup>1</sup> Farrell and Bouloukos (2001).
- <sup>2</sup> Kingma (1999).
- <sup>3</sup> Calculated from data in Sorenson et al. (1991).
- <sup>4</sup> Simmons and Dodd (2003).
- <sup>5</sup> Calculated based on one wave of NYS data presented in Lauritsen and Quinet (1995), Table I.
- Budd (1999).
- Kinsholt (2001).
- Simmons and Dodd (2003).
- <sup>9</sup> Calculated from Lloyd, Farrell, and Pease (1994). The data are referred to as domestic violence calls but it is presumed that these calls are synonymous with domestic violence crime reports.
- <sup>10</sup> Hanmer, Griffiths, and Jerwood (1999).
- 11 Weisel (2001).
- <sup>12</sup> Taylor (2004).
- <sup>13</sup> Matthews, Pease, and Pease (2001).
- <sup>14</sup> Ratcliffe and McCullagh (1998).
- <sup>15</sup> Calculated based on data from Johnson, Bowers, and Hirschfield (1997).
- <sup>16</sup> Townsley, Homel, and Chaseling (2000).
- <sup>17</sup> Kleemans (2001).
- <sup>18</sup> Weisel (2001).
- <sup>19</sup> Calculated based on data in Bowers, Hirschfield, and Johnson
- <sup>20</sup> Calculated based on data in LeBeau and Vincent (1998).
- <sup>21</sup> Simmons and Dodd (2003).
- <sup>22</sup> Budd (1999).
- <sup>23</sup> Mukherjee and Carcach (1997); Van Dijk (2001); Felson, Messner, and Hoskin (1999); Hotaling and Buzawa (2003).
- <sup>24</sup> Polvi et al. (1991).
- <sup>25</sup> Lloyd, Farrell, and Pease (1994).
- <sup>26</sup> Mathews, Pease, and Pease (2001).
- <sup>27</sup> Robinson (1998).
- <sup>28</sup> Johnson, Bowers, and Hirschfield (1997).
- <sup>29</sup> Bowers, Hirschfield, and Johnson (1998).
- <sup>30</sup> Burquest, Farrell, and Pease (1992).
- <sup>31</sup> Clarke, Perkins, and Smith (2001).



- <sup>32</sup> Ashton et al. (1998).
- <sup>33</sup> Hanmer, Griffiths, and Jerwood (1999).
- <sup>34</sup> Matthews, Pease, and Pease (2001).
- 35 Kleemans (2001); Trickett et al. (1992); Townsley, Homel, and Chaseling (2000); Johnson, Bowers, and Hirschfield (1997); Bennett and Durie (1999); Bennett (1995).
- <sup>36</sup> Pease and Laycock (1996).
- <sup>37</sup> Weisel (2001).
- <sup>38</sup> Trickett et al. (1992); Townsley, Homel, and Chaseling (2000).
- <sup>39</sup> Calculated from LeBeau and Vincent (1998).
- <sup>40</sup> Boloukos and Farrell (1997).
- <sup>41</sup> Davis and Maxwell (2003).
- <sup>42</sup> See Schmerler, Wartell and Weisel (2004) for more guidance on this.



## References

- Ashton, J., I. Brown, B. Senior, and K. Pease (1998). "Repeat Victimisation: Offender Accounts." *International Journal of Risk Security and Crime Prevention* 3(4):269-279.
- Bennett, T. (1995). "Identifying, Explaining, and Targeting Burglary 'Hot Spots'." European Journal of Criminal Policy and Research 3(3):113-123.
- Bennett, T., and L. Durie (1999). Preventing Residential Burglary in Cambridge: From Crime Audits to Targeted Strategies. Police Research Series, Paper 108. London: Home Office.
- Bowers, K., A. Hirschfield, and S. Johnson (1998). "Victimization Revisited: A Case Study of Non-Residential Repeat Burglary in Merseyside." *British Journal of Criminology* 38(3):429-452.
- Budd, T. (1999). "Burglary of Domestic Dwellings: Findings from the British Crime Survey," Bulletin 4/99. London: Home Office.
- Burquest, R., G. Farrell, and K. Pease (1992). "Lessons From Schools." *Policing* 8(2): 48-155.
- Clarke, R., E. Perkins, and D. Smith, Jr. (2001). "Explaining Repeat Residential Burglaries: An Analysis of Property Stolen." In G. Farrell and K. Pease (eds.), Repeat Victimization. Crime Prevention Studies, Vol. 12. Monsey, New York: Criminal Justice Press.
- Davis, R., and C. Maxwell (2003). "Preventing Repeat Incidents of Family Violence: A Reanalysis of Data from Three Field Tests." Final Report. Washington, D.C.: National Institute of Justice.



- Farrell, G., and A. Bouloukos (2001). "International Overview: A Cross-National Comparison of Rates of Repeat Victimization." In G. Farrell and K. Pease (eds.), Repeat Victimization. Crime Prevention Studies, Vol. 12. Monsey, New York: Criminal Justice Press.
- Felson, R., S. Messner, and A. Hoskin (1999). "The Victim-Offender Relationship and Calling the Police in Assaults." Criminology 37 (4): 931-947.
- Hanmer, J., S. Griffiths, and D. Jerwood (1999). Arresting Evidence: Domestic Violence and Repeat Victimisation. Police Research Series, Paper 104. London: Home Office.
- Hotaling, G., and E. Buzawa (2003). "Forgoing Criminal Justice Assistance: The Non-Reporting of New Incidents of Abuse in a Court Sample of Domestic Violence Victims." Final Report to the National Institute of Justice, Washington, D.C.: National Institute of Justice.
- Johnson, S., K. Bowers, and A. Hirschfield (1997). "New Insights Into the Spatial and Temporal Distribution of Repeat Victimization." British Journal of Criminology 37(2): 224-241.
- Kingma, J. (1999). Repeat Victimization of Victims of Violence: A Retrospective Study From a Hospital Emergency Department for the Period 1971-1995." Journal of Interpersonal Violence 14 (1): 79-90.
- Kinsholt, G. (2001). "Vehicle-Related Thefts: Practice Message from the British Crime Survey." Briefing Note. London: Home Office (July).
- Kleemans, E. (2001). "Repeat Burglary Victimization: Results of Empirical Research in the Netherlands." In G. Farrell and K. Pease (eds.), Repeat Victimization. Crime Prevention Studies, Vol. 12. Monsey, New York: Criminal Justice Press.



- Lauritsen, J., and K. Quinet (1995). "Repeat Victimization Among Adolescents and Young Adults." *Journal of Quantitative Criminology* 11 (2): 143-166.
- LeBeau, J., and K. Vincent (1998). "Mapping It Out: Repeat-Address Burglar Alarms and Burglaries." In D. Weisburd and T. McEwen (eds.), *Crime Mapping and Crime Prevention.*Crime Prevention Studies, Vol. 8. Monsey, New York: Criminal Justice Press.
- Lloyd, S., G. Farrell, and K. Pease (1994). Preventing Repeated Domestic Violence: A Demonstration Project on Merseyside. Home Office Crime Prevention Unit Paper 49. London: Home Office.
- Lynch, J., M. Berbaum, and M. Planty (1998). *Investigating Repeated Victimization with the NCVS*, Final Report NCJ# 193415, Washington, D.C.: National Institute of Justice.
- Matthews, R., C. Pease, and K. Pease (2001). "Repeated Bank Robbery: Theme and Variations." In G. Farrell and K. Pease (eds.), *Repeat Victimization. Crime Prevention Studies*, Vol. 12. Monsey, New York: Criminal Justice Press.
- Mukherjee, S., and C. Carcach (1998). Repeat Victimisation in Australia. Research and Public Policy Series, No. 15. Canberra: Australian Institute of Criminology.
- Pease, K., and G. Laycock (1996). Revictimization: Reducing the Heat on Hot Victims. Washington, D.C.: National Institute of Justice.
- Polvi, N., T. Looman, C. Humphries, and K. Pease (1991). "The Time Course of Repeat Burglary Victimization." British Journal of Criminology 31(4): 411-414.



- Ratcliffe, J., and M. McCullagh (1998). "Identifying Repeat Victimization with GIS." British Journal of Criminology 38(4):651-662.
- Robinson, M. (1998). "Burglary Revictimization: The Time Period of Heightened Risk." British Journal of Criminology 38(1):78-87.
- Schmerler, K., J. Wartell, and D. Weisel (2004). "Applied Research in Crime Analysis and Problem Solving." In C.W. Bruce, J. Cooper, and S. Hick (eds.), Exploring Crime Analysis: Readings on Essential Skills. Oakland Park, Kansas: IACA Press.
- Simmons, J., and T. Dodd (eds.). Crime in England and Wales 2002/2003. London: Home Office.
- Sorenson, S., J. Siegel, J. Golding and J. Stein (1991). "Repeated Sexual Victimization." Violence and Victims 6 (4): 299-308.
- Taylor, N. (2004). "Petrol Service Stations as Victims of Crime: Their Risks and Vulnerabilities." Crime Prevention and Community Safety: An International Journal 6 (1): 31-41.
- Townsley, M., R. Homel, and J. Chaseling (2000). "Repeat Burglary Victimisation: Spatial and Temporal Patterns." Australian and New Zealand Journal of Criminology 33(1):37-63.
- Trickett, A., D. Osborn, J. Seymour, and K. Pease (1992). "What is Different About High Crime Areas?" British Journal of Criminology 32 (1): 81-90.



Van Dijk, J. (2001). "Attitudes of Victims and Repeat Victims Toward the Police: Results of the International Crime Victims Survey." In G. Farrell and K. Pease (eds.), Repeat Victimization. Crime Prevention Studies, Vol. 12. Monsey, New York: Criminal Justice Press.

Weisel, D.L. (2001). "Repeat Victimization for Commercial Burglary and Robbery: How Much and Where?" Presentation at U.S. Department of Justice, National Institute of Justice, Crime Mapping Research Conference, Dallas, Texas (December).



## **About the Author**

#### Deborah Lamm Weisel

Deborah Lamm Weisel is an assistant research professor and the director of police research in the Department of Political Science and Public Administration at North Carolina State University. Her portfolio includes research on police responses to crime problems such as gangs, street drugs and graffiti, as well as community policing, safety and security in public housing, and repeat victimization from burglary and robbery. Her work has been published in Justice Quarterly, Public Management, the NIJ Journal, and the American Journal of Police. She holds a doctorate in political science/public policy analysis from the University of Illinois at Chicago.



## **Recommended Readings**

- A Police Guide to Surveying Citizens and Their **Environments**, Bureau of Justice Assistance, 1993. This guide offers a practical introduction for police practitioners to two types of surveys that police find useful: surveying public opinion and surveying the physical environment. It provides guidance on whether and how to conduct cost-effective surveys.
- Assessing Responses to Problems: An Introductory Guide for Police Problem-Solvers, by John E. Eck (U.S. Department of Justice, Office of Community Oriented Policing Services, 2001). This guide is a companion to the Problem-Oriented Guides for Police series. It provides basic guidance to measuring and assessing problem-oriented policing efforts.
- Conducting Community Surveys, by Deborah Weisel (Bureau of Justice Statistics and Office of Community Oriented Policing Services, 1999). This guide, along with accompanying computer software, provides practical, basic pointers for police in conducting community surveys. The document is also available at www.ojp.usdoj.gov/bjs.
- Crime Analysis for Problem Solvers In 60 Small **Steps**, by Ronald V. Clarke and John E. Eck (U.S. Department of Justice, Office of Community Oriented Policing Services, 2005). This easy-to-use 60-step manual prepares crime analysts to become key members of a problem-solving team. The volume is packed with vital and sophisticated information, making it one of the most significant publications addressed to the policing field in several decades.



- *Crime Prevention Studies*, edited by Ronald V. Clarke (Criminal Justice Press, 1993, et seq.). This is a series of volumes of applied and theoretical research on reducing opportunities for crime. Many chapters are evaluations of initiatives to reduce specific crime and disorder problems.
- Excellence in Problem-Oriented Policing: The 1999 Herman Goldstein Award Winners. This document produced by the National Institute of Justice in collaboration with the Office of Community Oriented Policing Services and the Police Executive Research Forum provides detailed reports of the best submissions to the annual award program that recognizes exemplary problem-oriented responses to various community problems. A similar publication is available for the award winners from subsequent years. The documents are also available at <a href="https://www.oip.usdoi.gov/nij">www.oip.usdoi.gov/nij</a>.
- Not Rocket Science? Problem-Solving and Crime Reduction, by Tim Read and Nick Tilley (Home Office Crime Reduction Research Series, 2000). Identifies and describes the factors that make problem-solving effective or ineffective as it is being practiced in police forces in England and Wales.
- Opportunity Makes the Thief: Practical Theory for Crime Prevention, by Marcus Felson and Ronald V. Clarke (Home Office Police Research Series, Paper No. 98, 1998). Explains how crime theories such as routine activity theory, rational choice theory and crime pattern theory have practical implications for the police in their efforts to prevent crime.
- **Problem Analysis in Policing**, by Rachel Boba (Police Foundation, 2003). Introduces and defines problem analysis and provides guidance on how problem analysis can be integrated and institutionalized into modern policing practices.



- **Problem-Oriented Policing**, by Herman Goldstein (McGraw-Hill, 1990, and Temple University Press, 1990). Explains the principles and methods of problem-oriented policing, provides examples of it in practice, and discusses how a police agency can implement the concept.
- Problem-Oriented Policing and Crime Prevention. by Anthony A. Braga (Criminal Justice Press, 2003). Provides a thorough review of significant policing research about problem places, high-activity offenders, and repeat victims, with a focus on the applicability of those findings to problem-oriented policing. Explains how police departments can facilitate problem-oriented policing by improving crime analysis, measuring performance, and securing productive partnerships.
- Problem-Oriented Policing: Reflections on the First 20 Years, by Michael S. Scott (U.S. Department of Justice, Office of Community Oriented Policing Services, 2000). Describes how the most critical elements of Herman Goldstein's problem-oriented policing model have developed in practice over its 20-year history, and proposes future directions for problem-oriented policing. The report is also available at www.cops.usdoj.gov.
- Problem-Solving: Problem-Oriented Policing in **Newport News,** by John E. Eck and William Spelman (Police Executive Research Forum, 1987). Explains the rationale behind problem-oriented policing and the problem-solving process, and provides examples of effective problem-solving in one agency.



- · Problem-Solving Tips: A Guide to Reducing Crime and Disorder Through Problem-Solving Partnerships by Karin Schmerler, Matt Perkins, Scott Phillips, Tammy Rinehart and Meg Townsend. (U.S. Department of Justice, Office of Community Oriented Policing Services, 1998) (also available at www.cops.usdoi.gov). Provides a brief introduction to problem-solving, basic information on the SARA model and detailed suggestions about the problem-solving process.
- Situational Crime Prevention: Successful Case **Studies**, Second Edition, edited by Ronald V. Clarke (Harrow and Heston, 1997). Explains the principles and methods of situational crime prevention, and presents over 20 case studies of effective crime prevention initiatives.
- Tackling Crime and Other Public-Safety Problems: Case Studies in Problem-Solving, by Rana Sampson and Michael S. Scott (U.S. Department of Justice, Office of Community Oriented Policing Services, 2000) (also available at www.cops.usdoj.gov). Presents case studies of effective police problem-solving on 18 types of crime and disorder problems.
- Using Analysis for Problem-Solving: A Guidebook for Law Enforcement, by Timothy S. Bynum (U.S. Department of Justice, Office of Community Oriented Policing Services, 2001). Provides an introduction for police to analyzing problems within the context of problem-oriented policing.
- Using Research: A Primer for Law Enforcement **Managers**, Second Edition, by John E. Eck and Nancy G. LaVigne (Police Executive Research Forum, 1994). Explains many of the basics of research as it applies to police management and problem-solving.



#### Other Problem-Oriented Guides for Police

#### Problem-Specific Guides series:

1. Assaults in and Around Bars. Michael S. Scott. 2001.

ISBN: 1-932582-00-2

- 2. Street Prostitution. Michael S. Scott. 2001. ISBN: 1-932582-01-0
- 3. Speeding in Residential Areas. Michael S. Scott. 2001. ISBN: 1-932582-02-9
- 4. Drug Dealing in Privately Owned Apartment Complexes. Rana Sampson. 2001. ISBN: 1-932582-03-7
- 5. False Burglar Alarms. Rana Sampson. 2001. ISBN: 1-932582-04-5
- 6. Disorderly Youth in Public Places. Michael S. Scott. 2001. ISBN: 1-932582-05-3
- 7. Loud Car Stereos. Michael S. Scott. 2001. ISBN: 1-932582-06-1
- Robbery at Automated Teller Machines. Michael S. Scott. 2001. ISBN: 1-932582-07-X
- 9. Graffiti. Deborah Lamm Weisel. 2002. ISBN: 1-932582-08-8
- 10. Thefts Of and From Cars in Parking Facilities. Ronald V. Clarke. 2002. ISBN: 1-932582-09-6
- 11. Shoplifting. Ronald V. Clarke. 2002. ISBN: 1-932582-10-X
- 12. Bullying in Schools. Rana Sampson. 2002. ISBN: 1-932582-11-8
- 13. Panhandling. Michael S. Scott. 2002. ISBN: 1-932582-12-6
- 14. Rave Parties. Michael S. Scott. 2002. ISBN: 1-932582-13-4
- 15. Burglary of Retail Establishments. Ronald V. Clarke. 2002. ISBN: 1-932582-14-2
- 16. Clandestine Drug Labs. Michael S. Scott. 2002. ISBN: 1-932582-15-0
- 17. Acquaintance Rape of College Students. Rana Sampson. 2002. ISBN: 1-932582-16-9
- 18. Burglary of Single-Family Houses. Deborah Lamm Weisel. 2002. ISBN: 1-932582-17-7
- 19. Misuse and Abuse of 911. Rana Sampson. 2002. ISBN: 1-932582-18-5
- 20. Financial Crimes Against the Elderly. Kelly Dedel Johnson. 2003. ISBN: 1-932582-22-3



- 21. Check and Card Fraud. Graeme R. Newman. 2003. ISBN: 1-932582-27-4
- 22. Stalking. The National Center for Victims of Crime. 2004. ISBN: 1-932582-30-4
- 23. Gun Violence Among Serious Young Offenders. Anthony A. Braga. 2004. ISBN: 1-932582-31-2
- 24. Prescription Fraud. Julie Wartell and Nancy G. La Vigne. 2004. ISBN: 1-932582-33-9
- 25. Identity Theft. Graeme R. Newman. 2004. ISBN: 1-932582-35-3
- 26. Crimes Against Tourists. Ronald W. Glensor and Kenneth J. Peak. 2004. ISBN: 1-932582-36-3
- 27. Underage Drinking. Kelly Dedel Johnson. 2004. ISBN: 1-93258239-8
- 28. Street Racing. Kenneth J. Peak and Ronald W. Glensor. 2004. ISBN: 1-932582-42-8
- 29. Cruising. Kenneth J. Peak and Ronald W. Glensor. 2004. ISBN: 1-932582-43-6
- 30. Disorder at Budget Motels. Karin Schmerler. 2005. ISBN: 1-932582-41-X
- 31. Drug Dealing in Open-Air Markets. Alex Harocopos and Mike Hough. 2005. ISBN: 1-932582-45-2
- **32.** Bomb Threats in Schools. Graeme R. Newman. 2005. ISBN: 1-932582-46-0
- 33. Illicit Sexual Activity in Public Places. Kelly Dedel Johnson. 2005. ISBN: 1-932582-47-9
- **34. Robbery of Taxi Drivers.** Martha J. Smith. 2005. ISBN: 1-932582-50-9
- 35. School Vandalism and Break-Ins. Kelly Dedel Johnson. 2005. ISBN: 1-932582-51-7

## **Response Guides Series:**

- The Benefits and Consequences of Police Crackdowns. Michael S. Scott. 2003. ISBN: 1-932582-24-X
- Closing Streets and Alleys to Reduce Crime: Should You Go Down This Road? Ronald V. Clarke. 2004. ISBN: 1-932582-41-X



## Shifting and Sharing Responsibility for Public Safety

Problems. Michael S. Scott and Herman Goldstein. 2005.

ISBN: 1-932582-55-X

#### **Problem-Solving Tools series:**

- Assessing Responses to Problems: An Introductory Guide for Police Problem-Solvers. John E. Eck. 2002. ISBN: 1-932582-19-3
- Researching a Problem. Ronald V. Clarke and Phyllis A. Schultz. 2005. ISBN: 1-932582-48-7
- Using Offender Interviews to Inform Police Problem Solving. Scott H. Decker. 2005. ISBN: 1932582-49-5
- Analyzing Repeat Victimization. Deborah Lamm Weisel. 2005. ISBN: 1-932582-54-1

## **Upcoming Problem-Oriented Guides for Police**

#### Problem-Specific Guides

Domestic Violence

Mentally Ill Persons

Student Party Disturbances on College Campuses

Drunk Driving

Bank Robbery

Witness Intimidation

**Drive-by Shootings** 

Runaway Juveniles

Human Trafficking in Women

Disorderly Day Laborers in Public Places

Internet Child Pornography

Crowd Control at Stadiums and Other Entertainment Venues

Traffic Congestion Around Schools

#### **Problem-Solving Tools**

Forming and Sustaining Problem-Solving Partnerships with Businesses Risky Facilities



Response Guides
Crime Prevention Publicity Campaigns
Crime Prevention Through Environmental Design
Video Surveillance of Public Places

#### Other Related COPS Office Publications

- Using Analysis for Problem-Solving: A Guidebook for Law Enforcement. Timothy S. Bynum.
- Problem-Oriented Policing: Reflections on the First 20 Years. Michael S. Scott. 2001.
- Tackling Crime and Other Public-Safety Problems: Case Studies in Problem-Solving. Rana Sampson and Michael S. Scott. 2000.
- Community Policing, Community Justice, and Restorative Justice: Exploring the Links for the Delivery of a Balanced Approach to Public Safety. Caroline G. Nicholl. 1999.
- Toolbox for Implementing Restorative Justice and Advancing Community Policing. Caroline G. Nicholl. 2000.
- Problem-Solving Tips: A Guide to Reducing Crime and Disorder Through Problem-Solving Partnerships. Karin Schmerler, Matt Perkins, Scott Phillips, Tammy Rinehart and Meg Townsend. 1998.
- Bringing Victims into Community Policing. The National Center for Victims of Crime and the Police Foundation. 2002.
- Call Management and Community Policing. Tom McEwen, Deborah Spence, Russell Wolff, Julie Wartell and Barbara Webster. 2003.
- Crime Analysis in America. Timothy C. O'Shea and Keith Nicholls. 2003.
- **Problem Analysis in Policing.** Rachel Boba. 2003.
- Reducing Theft at Construction Sites: Lessons From a Problem-Oriented Project. Ronald V. Clarke and Herman Goldstein. 2003.

FOR MORE INFORMATION:

U.S. Department of Justice Office of Community Oriented Policing Services 1100 Vermont Avenue, NW Washington, D.C. 20530

To obtain details on COPS programs, call the U.S. Department of Justice Response Center at 1.800.421.6770

Visit the COPS Internet website at the address listed below.

ISBN: 1-932582-54-1 Created Date: August 4, 2005



